# **Efficiently Mining Maximal Frequent Itemsets**

Karam Gouda<sup>†</sup> and Mohammed J. Zaki<sup>‡</sup>

<sup>†</sup>Computer Science & Communication Engg. Dept., Kyushu University, Japan

<sup>‡</sup>Computer Science Dept., Rensselaer Polytechnic Institute, USA

Email: kgouda@csce.kyushu-u.ac.jp, zaki@cs.rpi.edu

# Abstract

We present GenMax, a backtrack search based algorithm for mining maximal frequent itemsets. GenMax uses a number of optimizations to prune the search space. It uses a novel technique called progressive focusing to perform maximality checking, and diffset propagation to perform fast frequency computation. Systematic experimental comparison with previous work indicates that different methods have varying strengths and weaknesses based on dataset characteristics. We found GenMax to be a highly efficient method to mine the exact set of maximal patterns.

#### **1** Introduction

Mining frequent itemsets is a fundamental and essential problem in many data mining applications such as the discovery of association rules, strong rules, correlations, multidimensional patterns, and many other important discovery tasks. The problem is formulated as follows: Given a large data base of set of items transactions, find all frequent itemsets, where a frequent itemset is one that occurs in at least a user-specified percentage of the data base.

Many of the proposed itemset mining algorithms are a variant of Apriori [2], which employs a bottom-up, breadth-first search that enumerates every single frequent itemset. In many applications (especially in dense data) with long frequent patterns enumerating all possible  $2^m - 2$  subsets of a *m* length pattern (*m* can easily be 30 or 40 or longer) is computationally unfeasible. Thus, there has been recent interest in mining *maximal* frequent patterns in these "hard" dense databases. Another recent promising direction is to mine only closed sets [9, 11]; a set is closed if it has no superset with the same frequency. Nevertheless, for some of the dense datasets we consider in this paper, even the set of all closed patterns would grow to be too large. The only recourse is to mine the maximal patterns in such domains.

In this paper we introduce *GenMax*, a new algorithm that utilizes a backtracking search for efficiently enumerating all maximal patterns. GenMax uses a number of optimizations to quickly prune away a large portion of the subset search space. It uses a novel *progressive focusing* technique to eliminate non-maximal itemsets, and uses *diffset propagation* for fast frequency checking.

We conduct an extensive experimental characterization of GenMax against state-of-the-art maximal pattern mining methods like MaxMiner [3] and Mafia [4]. We found that the three methods have varying performance depending on the database characteristics (mainly the distribution of the maximal frequent patterns by length). We present a systematic and realistic set of experiments showing under which conditions a method is likely to perform well and under what conditions it does not perform well. We conclude that while Mafia is the best method for mining a *superset* of all maximal patterns, GenMax is the current best method for enumerating the *exact* set of maximal patterns. We further observe that there is a type of data, where MaxMiner delivers the best performance.

# 2 Preliminaries and Related Work

The problem of mining maximal frequent patterns can be formally stated as follows: Let  $\mathcal{I} = \{i_1, i_2, \ldots, i_m\}$  be a set of *m* distinct items. Let  $\mathcal{D}$  denote a database of transactions, where each transaction has a unique identifier (*tid*) and contains a set of items. The set of all tids is denoted  $\mathcal{T} = \{t_1, t_2, \ldots, t_n\}$ . A set  $X \subseteq \mathcal{I}$  is also called an *itemset*. An itemset with *k* items is called a *k*-itemset. The set  $t(X) \subseteq \mathcal{T}$ , consisting of all the transaction tids which contain X as a subset, is called the *tidset* of X. For convenience we write an itemset  $\{A, C, W\}$  as ACW, and its tidset  $\{1, 3, 4, 5\}$  as t(X) = 1345.

TID	Items	Frequent itemsets Min_Sup = 3 trans	Frequent itemsets Min_Sup = 2 trans	Itemset Size	Maximal itemsets Min_Sup=3 trans	Maximal itemsets Min_Sup = 2 trans
1	ACTW	A, C, D, T, W	A, C, D, T, W	1		
2	CDW	AC, AT, AW,	AC, AD, AT, AW, CD, CT, CW, DT, DW, TW	2		
3	ACTW	CD, CT, CW, DW, TW				
4	ACDW	,	,			
5	ACDTW	ACT, ACW, ATW.CTW.	ACD, ACT, ACW, ADW, ATW, CDT, CDW, CTW	3	CDW	CDT
6	CDT	CDW,				
		ACTW	ACDW, ACTW	4	ACTW	ACDW, ACTW

#### Figure 1. Mining Frequent Itemsets

The support of an itemset X, denoted  $\sigma(X)$ , is the number of transactions in which that itemset occurs as a subset. Thus  $\sigma(X) = |t(X)|$ . An itemset is *frequent* if its support is more than or equal to some threshold *minimum support* (*min\_sup*) value, i.e., if  $\sigma(X) \ge min\_sup$ . We denote by  $F_k$  the set of frequent k-itemsets, and by **FI** the set of all frequent itemsets. A frequent itemset is called *maximal* if it is not a subset of any other frequent itemset. The set of all maximal frequent itemsets is denoted as **MFI**. Given a user specified *min\\_sup* value our goal is to efficiently enumerate all patterns in **MFI**.

**Example 1** Consider our example database in Figure 1. There are five different items,  $\mathcal{I} = \{A, C, D, T, W\}$  and six transactions  $\mathcal{T} = \{1, 2, 3, 4, 5, 6\}$ . The figure also shows the frequent and maximal *k*-itemsets at two different min\_sup values – 3 (50%) and 2 (30%) respectively.

**Backtracking Search** GenMax uses backtracking search to enumerate the **MFI**. We first describe the backtracking paradigm in the context of enumerating all frequent patterns. We will subsequently modify this procedure to enumerate the **MFI**.

Backtracking algorithms are useful for many combinatorial problems where the solution can be represented as a set  $I = \{i_0, i_1, ...\}$ , where each  $i_j$  is chosen from a finite *possible set*,  $P_j$ . Initially I is empty; it is extended one item at a time, as the search space is traversed. The length of I is the same as the depth of the corresponding node in the search tree. Given a partial solution of length l,  $I_l = \{i_0, i_1, ..., i_{l-1}\}$ , the possible values for the next item  $i_l$  comes from a subset  $C_l \subseteq P_l$  called the *combine set*. If  $y \in P_l - C_l$ , then nodes in the subtree with root node  $I_l = \{i_0, i_1, ..., i_{l-1}, y\}$  will not be considered by the backtracking algorithm. Since such subtrees have been pruned away from the original search space, the determination of  $C_l$  is also called *pruning*.

 $\begin{array}{l} // \text{ Invoke as FI-backtrack}(\emptyset, F_1, 0) \\ \textbf{FI-backtrack}(I_l, C_l, l) \\ 1. \quad \textbf{for each } x \in C_l \\ 2. \quad I_{l+1} = I \cup \{x\} // \text{also add } I_{l+1} \text{ to FI} \\ 3. \quad P_{l+1} = \{y : y \in C_l \text{ and } y > x\} \\ 4. \quad C_{l+1} = \text{FI-combine } (I_{l+1}, P_{l+1}) \\ 5. \quad \text{FI-backtrack}(I_{l+1}, C_{l+1}, l+1) \\ // \text{ Can } I_{l+1} \text{ combine with other items in } C_l? \end{array}$ 

FI-combine $(I_{l+1}, P_{l+1})$ 1.  $C = \emptyset$ 2. for each  $y \in P_{l+1}$ 3. if  $I_{l+1} \cup \{y\}$  is frequent 4.  $C = C \cup \{y\}$ 5. return C

#### Figure 2. Backtrack Algorithm for Mining FI

Consider the backtracking algorithm for mining all frequent patterns, shown in Figure 2. The main loop tries extending  $I_l$  with every item x in the current combine set  $C_l$ . The first step is to compute  $I_{l+1}$ , which is simply  $I_l$  extended with x. The second step is to extract the new possible set of extensions,  $P_{l+1}$ , which consists only of items yin  $C_l$  that follow x. The third step is to create a new combine set for the next pass, consisting of valid extensions. An extension is valid if the resulting itemset is frequent. The combine set,  $C_{l+1}$ , thus consists of those items in the possible set that produce a frequent itemset when used to extend  $I_{l+1}$ . Any item not in the combine set refers to a pruned subtree. The final step is to recursively call the backtrack routine for each extension. As presented, the backtrack method performs a depth-first traversal of the search space.

**Example 2** Consider the full subset search space shown in Figure 3. The backtrack search space can be considerably smaller than the full space. For example, we start with  $I_0 = \emptyset$  and  $C_0 = F_1 = \{A, C, D, T, W\}$ . At level 1, each item in  $C_0$  is added to  $I_0$  in turn. For example, A is added to obtain  $I_1 = \{A\}$ . The possible set for  $A, P_1 = \{C, D, T, W\}$  consists of all items that follow A in  $C_0$ . However, from Figure 1, we find that only AC, AT, and AW are frequent (at min\_sup=3), giving  $C_1 = \{C, T, W\}$ . Thus the subtree corresponding to the node AD has been pruned.

**Related Work** Methods for finding the maximal elements include All-MFS [5], which works by iteratively attempting to extend a working pattern until failure. A randomized version of the algorithm that uses vertical bit-vectors

was studied, but it does not guarantee every maximal pattern will be returned. The Pincer-Search [7] algorithm uses horizontal data format. It not only constructs the candidates in a bottom-up manner like Apriori, but also starts a topdown search at the same time, maintaining a candidate set of maximal patterns. This can help in reducing the number of database scans, by eliminating non-maximal sets early. The maximal candidate set is a superset of the maximal patterns, and in general, the overhead of maintaining it can be very high. In contrast GenMax maintains only the current known maximal patterns for pruning.

MaxMiner [3] is another algorithm for finding the maximal elements. It uses efficient pruning techniques to quickly narrow the search. MaxMiner employs a breadthfirst traversal of the search space; it reduces database scanning by employing a lookahead pruning strategy, i.e., if a node with all its extensions can determined to be frequent, there is no need to further process that node. It also employs item (re)ordering heuristic to increase the effectiveness of superset-frequency pruning. Since MaxMiner uses the original horizontal database format, it can perform the same number of passes over a database as Apriori does.

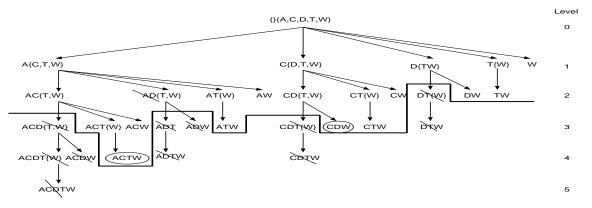
DepthProject [1] finds long itemsets using a depth first search of a lexicographic tree of itemsets, and uses a counting method based on transaction projections along its branches. This projection is equivalent to a horizontal version of the tidsets at a given node in the search tree. Depth-Project also uses the look-ahead pruning method with item reordering. It returns a superset of the **MFI** and would require post-pruning to eliminate non-maximal patterns. FPgrowth [6] uses the novel frequent pattern tree (FP-tree) structure, which is a compressed representation of all the transactions in the database. It uses a recursive divide-andconquer and database projection approach to mine long patterns. Nevertheless, since it enumerates all frequent patterns it is impractical when pattern length is long.

Mafia [4] is the most recent method for mining the **MFI**. Mafia uses three pruning strategies to remove non-maximal sets. The first is the look-ahead pruning first used in MaxMiner. The second is to check if a new set is subsumed by an existing maximal set. The last technique checks if  $t(X) \subseteq t(Y)$ . If so X is considered together with Y for extension. Mafia uses vertical bit-vector data format, and compression and projection of bitmaps to improve performance. Mafia mines a superset of the **MFI**, and requires a post-pruning step to eliminate non-maximal patterns. In contrast GenMax integrates pruning with mining and returns the exact **MFI**.

### **3** GenMax for efficient MFI Mining

There are two main ingredients to develop an efficient **MFI** algorithm. The first is the set of techniques used to remove entire branches of the search space, and the second is the representation used to perform fast frequency computations. We will describe below how GenMax extends the basic backtracking routine for **FI**, and then the progressive focusing and diffset propagation techniques it uses for fast maximality and frequency checking.

The basic **MFI** enumeration code used in GenMax is a straightforward extension of **FI-backtrack**. The main addition is the superset checking to eliminate non-maximal itemsets, as shown in Figure 4. In addition to the main steps



**Figure 3. Subset/Backtrack Search Tree** (*min\_sup=* 3): Circles indicate maximal sets and the infrequent sets have been crossed out. Due to the downward closure property of support (i.e., all subsets of a frequent itemset must be frequent) the frequent itemsets form a *border* (shown with the bold line), such that all frequent itemsets lie above the border, while all infrequent itemsets lie below it. Since **MFI** determine the border, it is straightforward to obtain **FI** in a single database scan of **MFI** is known.

// Invocation: MFI-backtrack( $(\emptyset, F_1, 0)$ ) **MFI-backtrack** $(I_l, C_l, l)$ for each  $x \in C_l$ 1. 2.  $I_{l+1} = I \cup \{x\}$ 3.  $P_{l+1} = \{y : y \in C_l \text{ and } y > x\}$ 4.\* if  $I_{l+1} \cup P_{l+1}$  has a superset in MFI 5.\* return //all subsequent branches pruned! 6.  $C_{l+1} = \text{FI-combine} (\overline{I_{l+1}}, P_{l+1})$ 7.\* if  $C_{l+1}$  is empty 8.\* if  $I_{l+1}$  has no superset in MFI 9.\*  $\mathbf{MFI} = \mathbf{MFI} \cup I_{l+1}$ 10. else MFI-backtrack $(I_{l+1}, C_{l+1}, l+1)$ 

Figure 4. Backtrack Algorithm for Mining MFI(\* indicates a new line not in FI-backtrack)

in **FI** enumeration, the new code adds a step (line 4) after the construction of the possible set to check if  $I_{l+1} \cup P_{l+1}$ is subsumed by an existing maximal set. If so, the current and all subsequent items in  $C_l$  can be pruned away. After creating the new combine set, if it is empty and  $I_{l+1}$  is not a subset of any maximal pattern, it is added to the **MFI**. If the combine set is non-empty a recursive call is made to check further extensions.

**Superset Checking Techniques:** Checking to see if the given itemset  $I_{l+1}$  combined with the possible set  $P_{l+1}$  is subsumed by another maximal set was also proposed in Mafia [4] under the name HUTMFI. Further pruning is possible if one can determine based just on support of the combine sets if  $I_{l+1} \cup P_{l+1}$  will be guaranteed to be frequent. In this case also one can avoid processing any more branches. This method was first introduced in MaxMiner [3], and was also used in Mafia under the name FHUT.

**Reordering the Combine Set:** Two general principles for efficient searching using backtracking are that: 1) It is more efficient to make the next choice of a subtree (branch) to explore to be the one whose combine set has the fewest items. This usually results in good performance, since it minimizes the number of frequency computations in FI-combine. 2) If we are able to remove a node as early as possible from the backtracking search tree we effectively prune many branches from consideration.

Reordering the elements in the current combine set to achieve the two goals is a very effective means of cutting

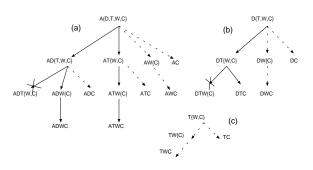


Figure 5. Backtracking Trees of Example 2

down the search space. The first heuristic is to reorder the combine set in increasing order of support. This is likely to produce small combine sets in the next level, since the items with lower frequency are less likely to produce frequent itemsets at the next level. This heuristic was first used in MaxMiner, and has been used in other methods since then [1, 4, 11].

In addition to sorting the initial combine set at level 0 in increasing order of support, GenMax uses another novel reordering heuristic based on a simple lemma

**Lemma 1** Let  $IF(x) = \{y : y \in F_1, xy \text{ is not frequent }\}$ , denote the set of infrequent 2-itemsets that contain an item  $x \in F_1$ , and let M(x) be the longest maximal pattern containing x. Then  $|M(x)| \leq |F_1| - |IF(x)|$ .

Assuming  $F_2$  has been computed, reordering  $C_0$  in decreasing order of IF(x) (with  $x \in C_0$ ) ensures that the smallest combine sets will be processed at the initial levels of the tree, which result in smaller backtracking search trees. GenMax thus initially sorts the items in decreasing order of IF(x) and in increasing order of support.

**Example 3** For our database in Figure 1 with min\_sup = 2, IF(x) is the same of all items  $x \in F_1$ , and the sorted order (on support) is A, D, T, W, C. Figure 5 shows the backtracking search trees for maximal itemsets containing prefix items A and D. Under the search tree for A, Figure 5 (a), we try to extend the partial solution AD by adding to it item T from its combine set. We try another item W after itemset ADT turns out to be infrequent,

and so on. Since GenMax uses itemsets which are found earlier in the search to prune the combine sets of later branches, after finding the maximal set ADWC, GenMax skips ADC. After finding ATWC all the remaining nodes with prefix A are pruned, and so on. The pruned branches are shown with dashed arrows, indicating that a large part of the search tree is pruned away

**Theorem 1** (Correctness) MFI-backtrack returns all and only the maximal frequent itemsets in the given database.

#### 3.1 **Optimizing GenMax**

#### Superset Checking Optimization

The main efficiency of GenMax stems from the fact that it eliminates branches that are subsumed by an already mined maximal pattern. Were it not for this pruning, Gen-Max would essentially default to a depth-first exploration of the search tree. Before creating the combine set for the next pass, in line 4 in Figure 4, GenMax check if  $I_{l+1} \cup P_{l+1}$ is contained within a previously found maximal set. If yes, then the entire subtree rooted at  $I_{l+1}$  and including the elements of the possible set are pruned. If no, then a new extension is required. Another superset check is required at line 8, when  $I_{l+1}$  has no frequent extension, i.e., when the combine set  $C_{l+1}$  is empty. Even though  $I_{l+1}$  is a leaf node with no extensions it may be subsumed by some maximal set, and this case is not caught by the check in line 4 above.

The major challenge in the design of GenMax is how to perform this subset checking in the current set of maximal patterns in an efficient manner. If we were to naively implement and perform this search two times on an ever expanding set of maximal patterns MFI, and during each recursive call of backtracking, we would be spending a prohibitive amount of time just performing subset checks. Each search would take  $O(|\mathbf{MFI}|)$  time in the worst case, where **MFI** is the current, growing set of maximal patterns. Note that some of the best algorithms for dynamic subset testing run in amortized time  $O(\sqrt{s} \log s)$  per operation in a sequence of s operations [8] (for us s = O(MFI)). In dense domain we have thousands to millions of maximal frequent itemsets, and the number of subset checking operations performed would be at least that much. Can we do better?

The answer is, yes! Firstly, we observe that the two subset checks (one on line 4 and the other on line 8) can be easily reduced to only one check. Since  $I_{l+1} \cup P_{l+1}$  is a superset of  $I_{l+1}$ , in our implementation we do superset check only for  $I_{l+1} \cup P_{l+1}$ . While testing this set, we store the maximum position, say p, at which an item in  $I_{l+1} \cup P_{l+1}$ is not found in a maximal set  $M \in MFI$ . In other words, all items before p are subsumed by some maximal set. For the superset test for  $I_{l+1}$ , we check if  $|I_{l+1}| < p$ . If yes,  $I_{l+1}$  is non-maximal. If no, we add it to **MFI**.

The second observation is that performing superset checking during each recursive call can be redundant. For example, suppose that the cardinality of the possible set  $P_{l+1}$  is m. Then potentially, MFI-backtrack makes m redundant subset checks, if the current MFI has not changed during these m consecutive calls. To avoid such redundancy, a simple check\_status flag is used. If the flag is false, no superset check is performed. Before each recursive call the flag is false; it becomes true whenever  $C_{l+1}$  is empty, which indicates that we have reached a leaf, and have to backtrack.

// Invocation: LMFI-backtrack( $(\emptyset, F_1, \emptyset, 0)$ )  $// LMFI_l$  is an output parameter LMFI-backtrack( $I_l, C_l, LMFI_l, l$ ) 1. for each  $x \in C_l$  $I_{l+1} = I \cup \{x\}$   $P_{l+1} = \{y : y \in C_l \text{ and } y > x\}$ if  $I_{l+1} \cup P_{l+1}$  has a superset in  $LMFI_l$ 2. 3. 4. 5. return //subsequent branches pruned! 6. \* 7. 8.  $LMFI_{l+1} = \emptyset$  $C_{l+1} = \text{FI-combine} (I_{l+1}, P_{l+1})$ if  $C_{l+1}$  is empty 9. if  $I_{l+1}$  has no superset in  $LMFI_l$ 10.  $LMFI_l = LMFI_l \cup I_{l+1}$ 11.\* else  $LMFI_{l+1} = \{M \in LMFI_l : x \in M\}$ LMFI-backtrack( $I_{l+1}$ ,  $C_{l+1}$ ,  $LMFI_{l+1}$ , l+1)  $LMFI_l = LMFI_l \cup LMFI_{l+1}$ 12.

13.\*

#### Figure 6. Mining MFI with Progressive Focusing (\* indicates a new line not in MFI-backtrack)

The  $O(\sqrt{s} \log s)$  time bounds reported in [8] for dynamic subset testing do not assume anything about the sequence of operations performed. In contrast, we have full knowledge of how GenMax generates maximal sets; we use this observation to substantially speed up the subset checking process. The main idea is to progressively narrow down the maximal itemsets of interest as recursive calls are made. In other words, we construct for each invocation of MFI-backtrack a list of local maximal frequent itemsets,  $LMFI_l$ . This list contains the maximal sets that can potentially be supersets of candidates that are to be generated from the itemset  $I_l$ . The only such maximal sets are those that contain all items in  $I_l$ . This way, instead of checking if  $I_{l+1} \cup P_{l+1}$  is contained in the full current **MFI**, we check only in  $LMFI_l$  – the local set of relevant maximal itemsets. This technique, that we call progressive focusing, is extremely powerful in narrowing the search to only the most relevant maximal itemsets, making superset checking practical on dense datasets.

Figure 6 shows the pseudo-code for GenMax that incorporates this optimization (the code for the first two optimizations is not show to avoid clutter). Before each invocation of LMFI-backtrack a new  $LMFI_{l+1}$  is created, consisting of those maximal sets in the current  $LMFI_l$  that contain the item x (see line 10). Any new maximal itemsets from a recursive call are incorporated in the current  $LMFI_{l}$ at line 12.

#### **Frequency Testing Optimization**

So far GenMax, as described, is independent of the data format used. The techniques can be integrated into any of the existing methods for mining maximal patterns. We now present some data format specific optimizations for fast frequency computations.

GenMax uses a vertical database format, where we have available for each item its tidset, the set of all transaction tids where it occurs. The vertical representation has the following major advantages over the horizontal layout: Firstly, computing the support of itemsets is simpler and faster with the vertical layout since it involves only the intersections of tidsets (or compressed bit-vectors if the vertical format is stored as bitmaps [4]). Secondly, with the vertical layout, there is an automatic "reduction" of the database before each scan in that only those itemsets that are relevant to the following scan of the mining process are accessed from disk. Thirdly, the vertical format is more versatile in supporting various search strategies, including breadth-first, depth-first or some other hybrid search.

> // Can  $I_{l+1}$  combine with other items in  $C_l$ ? **FI-tidset-combine** $(I_{l+1}, P_{l+1})$  $C = \emptyset$ 1. 2. for each  $y \in P_{l+1}$ 3.\* y' = y4.\*  $t(y') = t(I_{l+1}) \cap t(y)$ 5.\* if  $|t(y')| \ge min\_sup$  $C = C \cup \{y'\}$ 6. return C 7.

# Figure 7. FI-combine Using Tidset Intersec-

tions (\* indicates a new line not in FI-combine)

Let's consider how the FI-combine (see Figure 2) routine works, where the frequency of an extension is tested. Each item x in  $C_l$  actually represents the itemset  $I_l \cup \{x\}$  and stores the associated tidset for the itemset  $I_l \cup \{x\}$ . For the initial invocation, since  $I_l$  is empty, the tidset for each item x in  $C_l$  is identical to the tidset, t(x), of item x. Before line 3 is called in FI-combine, we intersect the tidset of the element  $I_{l+1}$  (i.e.,  $t(I_l \cup \{x\})$ ) with the tidset of element y (i.e.,  $t(I_l \cup \{y\})$ ). If the cardinality of the resulting intersection is above minimum support, the extension with y is frequent, and y' the new intersection result, is added to the combine set for the next level. Figure 7 shows the pseudo-code for FI-tidset-combine using this tidset intersection based support counting.

In Charm [11] we first introduced two new properties of itemset-tidset pairs which can be used to further increase the performance. Consider the items x and y in  $C_l$ . If during intersection in line 4 in Figure 7, we discover that t(x) – or equivalently  $t(I_{l+1})$  – is a subset of or equal to t(y), then we do not add y' to the combine set, since in this case, x always occurs along with y. Instead of adding y' to the combine set, we add it to  $I_{l+1}$ . This optimization was also used in Mafia [4] under the name PEP.

**Diffsets Propagation** Despite the many advantages of the vertical format, when the tidset cardinality gets very large (e.g., for very frequent items) the intersection time starts to become inordinately large. Furthermore, the size of intermediate tidsets generated for frequent patterns can also become very large to fit into main memory. GenMax uses a new format called diffsets [10] for fast frequency testing.

The main idea of diffsets is to avoid storing the entire tidset of each element in the combine set. Instead we keep track of only the differences between the tidset of itemset  $I_l$  and the tidset of an element x in the combine set (which actually denotes  $I_l \cup \{x\}$ ). These differences in tids are stored in what we call the *diffset*, which is a difference of two tidsets at the root level or a differences are propagated all the way from a node to its children starting from the root. In an extensive study [10], we showed that diffsets are very short compared to their tidsets counterparts, and are highly effective in improving the running time of vertical methods.

We describe next how they are used in GenMax, with the help of an example. At level 0, we have available the tidsets for each item in  $F_1$ . When we invoke FI-combine at this level, we compute the diffset of y', denoted as d(y') instead

// Can  $I_{l+1}$  combine with other items in  $C_l$ ? **FI-diffset-combine** $(I_{l+1}, P_{l+1})$  $C = \emptyset$ 1. for each  $y \in P_{l+1}$ 2. 3. y' = y4. if level == 0 then  $d(y') = t(I_{l+1}) - t(y)$ 5. else  $d(y') = d(y) - d(I_{l+1})$ if  $\sigma(y') \geq \min\_sup$ 6.  $C = C \cup \{y'\}$ 7. return C8.

#### Figure 8. FI-combine: Diffset Propagation

of computing the tidset of y as shown in line 4 in Figure 7. That is d(y') = t(x) - t(y). The support of y' is now given as  $\sigma(y') = \sigma(x) - |d(y')|$ . At subsequent levels, we have available the diffsets for each element in the combine list. In this case d(y') = d(y) - d(x), but the support is still given as  $\sigma(y') = \sigma(x) - |d(y')|$ . Figure 8 shows the pseudo-code for computing the combine sets using diffsets.

### GenMax:

7.

- 1. Compute  $F_1$  and  $F_2$
- 3. Compute IF(x) for each item  $x \in F_1$
- 4. Sort  $F_1$  (decreasing in IF(x), increasing in  $\sigma(x)$ )
- 5. MFI =  $\emptyset$
- 6. LMFI-backtrack( $\emptyset$ ,  $F_1$ , **MFI**, 0) //use diffsets
  - return MFI

# Figure 9. The GenMax Algorithm

**Final GenMax Algorithm** The complete GenMax algorithm is shown in Figure 9, which ties in all the optimizations mentioned above. GenMax assumes that the input dataset is in the vertical tidset format. First GenMax computes the set of frequent items and the frequent 2-itemsets, using a vertical-to-horizontal recovery method [10]. This information is used to reorder the items in the initial combine list to minimize the search tree size that is generated. GenMax uses the progressive focusing technique of LMFI-backtrack, combined with diffset propagation of FI-diffset-combine to produce the exact set of all maximal frequent itemsets, **MFI**.

#### **4** Experimental Results

Past work has demonstrated that DepthProject [1] is faster than MaxMiner [3], and the latest paper shows that Mafia [4] consistently beats DepthProject. In out experimental study below, we retain MaxMiner for baseline comparison. At the same time, MaxMiner shows good performance on some datasets, which were not used in previous studies. We use Mafia as the current state-of-the-art method and show how GenMax compares against it.

All our experiments were performed on a 400MHz Pentium PC with 256MB of memory, running RedHat Linux 6.0. For comparison we used the original source or object code for MaxMiner [3] and MAFIA [4], provided to us by their authors. Timings in the figures are based on total wall-clock time, and include all preprocessing costs (such as horizontal-to-vertical conversion in GenMax and Mafia). The times reported also include the program output. We believe our setup reflects realistic testing conditions (as opposed to some previous studies which report only the CPU time or may not include output cost).

Benchmark Datasets: We chose several real and synthetic datasets for testing the performance of the the al-

Database	Ι	AL	R	MPL
chess	76	37	3,196	23 (20%)
connect	130	43	67,557	31 (2.5%)
mushroom	120	23	8,124	22 (0.025%)
pumsb*	7117	50	49,046	43 (2.5%)
pumsb	7117	74	49,046	27 (40%)
T10I4D100K	1000	10	100,000	13 (0.01%)
T40I10D100K	1000	40	100,000	25 (0.1%)

**Figure 10. Database Characteristics:** *I* denotes the number of items, *AL* the average length of a record, *R* the number of records, and *MPL* the maximum pattern length at the given *min\_sup*.

gorithms, shown in Table 10. The real datasets have been used previously in the evaluation of maximal patterns [1, 3, 4]. Typically, these real datasets are very dense, i.e., they produce many long frequent itemsets even for high values of support. The table shows the length of the longest maximal pattern (at the lowest minimum support used in our experiments) for the different datasets. For example on pumsb<sup>\*</sup>, the longest pattern was of length 43 (any method that mines all frequent patterns will be impractical for such long patterns). We also chose two synthetic datasets, which have been used as benchmarks for testing methods that mine all frequent patterns. Previous maximal set mining algorithms have not been tested on these datasets, which are sparser compared to the real sets. All these datasets are publicly available from IBM Almaden (www.almaden.ibm.com/cs/quest/demos.html).

While conducting experiments comparing the 3 different algorithms, we observed that the performance can vary significantly depending on the dataset characteristics. We were able to classify our benchmark datasets into four classes based on the distribution of the maximal frequent patterns.

#### **Type I Datasets: Chess and Pumsb**

Figure 11 shows the performance of the three algorithms on chess and pumsb. These Type I datasets are characterized by a symmetric distribution of the maximal frequent patterns (leftmost graph). Looking at the mean of the curve, we can observe that for these datasets most of the maximal patterns are relatively short (average length 11 for chess and 10 for pumsb). The **MFI** cardinality figures on top center and right, show that for the support values shown, the **MFI** is 2 orders of magnitude smaller than all frequent itemsets.

Compare the total execution time for the different algorithms on these datasets (center and rightmost graphs). We use two different variants of Mafia. The first one, labeled Mafia, does not return the exact maximal frequent set, rather it returns a superset of all maximal patterns. The second variant, labeled MafiaPP, uses an option to eliminate nonmaximal sets in a post-processing (PP) step. Both GenMax and MaxMiner return the exact **MFI**.

On chess we find that Mafia (without PP) is the fastest if one is willing to live with a superset of the **MFI**. Mafia is about 10 times faster than MaxMiner. However, notice how the running time of MafiaPP grows if one tries to find the exact **MFI** in a post-pruning step. GenMax, though slower than Mafia is significantly faster than MafiaPP and is about 5 times better than MaxMiner. All methods, except MafiaPP, show an exponential growth in running time (since the y-axis is in log-scale, this appears linear) faithfully following the growth of **MFI** with lowering minimum support, as shown in the top center and right figures. MafiaPP shows super-exponential growth and suffers from an approximately  $O(|\mathbf{MFI}|^2)$  overhead in pruning non-maximal sets and thus becomes impractical when **MFI** becomes too large, i.e., at low supports.

On pumsb, we find that GenMax is the fastest, having a slight edge over Mafia. It is about 2 times faster than MafiaPP. We observed that the post-pruning routine in MafiaPP works well till around  $O(10^4)$  maximal itemsets. Since at 60% min\_sup we had around that many sets, the overhead of post-processing was not significant. With lower support the post-pruning cost becomes significant, so much so that we could not run MafiaPP beyond 50% minimum support. MaxMiner is significantly slower on pumsb; a factor of 10 times slower then both GenMax and Mafia.

Type I results substantiate the claim that GenMax is an highly efficient method to mine the exact **MFI**. It is as fast as Mafia on pumsb and within a factor of 2 on chess. Mafia, on the other hand is very effective in mining a superset of the **MFI**. Post-pruning, in general, is not a good idea, and GenMax beats MafiaPP with a wide margin (over 100 times better in some cases, e.g., chess at 20%). On Type I data MaxMiner is noncompetitive.

#### Type II Datasets: Connect and Pumsb\*

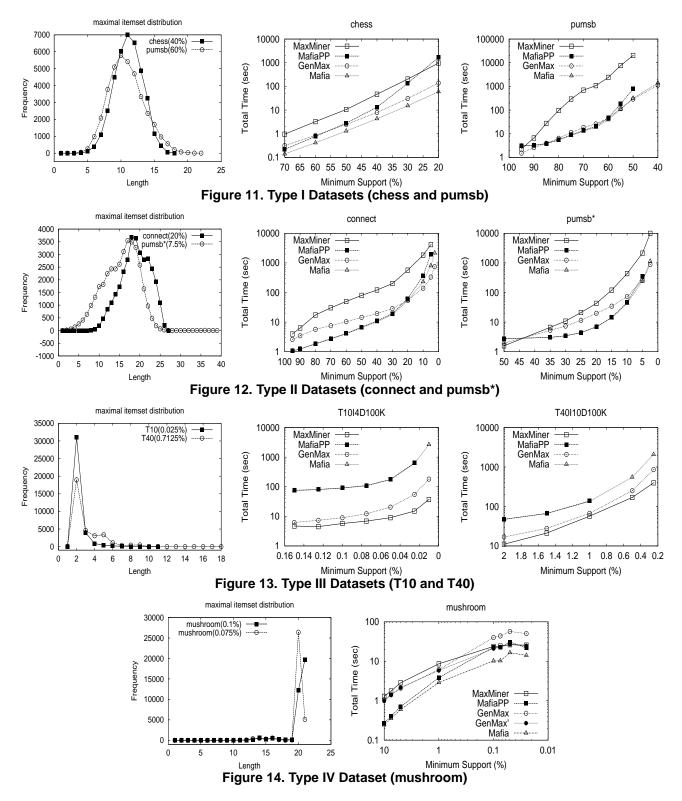
Type II datasets, as shown in Figure 12 are characterized by a left-skewed distribution of the maximal frequent patterns, i.e., there is a relatively gradual increase with a sharp drop in the number of maximal patterns. The mean pattern length is also longer than in Type I datasets; it is around 16 or 17. The **MFI** cardinality is also drastically smaller than **FI** cardinality; by a factor of  $10^4$  or more (in contrast, for Type I data, the reduction was only  $10^2$ ).

The main performance trend for both Type II datasets is that Mafia is the best till the support is very low, at which point there is a cross-over and GenMax outperforms Mafia. MafiaPP continues to be favorable for higher supports, but once again beyond a point post-pruning costs start to dominate. MafiaPP could not be run beyond the plotted points. MaxMiner remains noncompetitive (about 10 times slower). The initial start-up time for Mafia for creating the bit-vectors is responsible for the high offset at 50% support on pumsb\*. GenMax appears to exhibit a more graceful increase in running time than Mafia.

#### Type III Datasets: T10I4 and T40I10

As depicted in Figure 13, Type III datasets – the two synthetic ones – are characterized by an exponentially decaying distribution of the maximal frequent patterns. Except for a few maximal sets of size one, the vast majority of maximal patterns are of length two! After that the number of longer patterns drops exponentially. The mean pattern length is very short compared to Type I or Type II datasets; it is around 4-6. **MFI** cardinality is not much smaller than the cardinality of all frequent patterns. The difference is only a factor of 10 compared to a factor of 100 for Type I and a factor of 10,000 for Type II.

Comparing the running times we observe that MaxMiner is the best method for this type of data. The breadth-first or level-wise search strategy used in MaxMiner is ideal for



very bushy search trees, and when the average maximal pattern length is small. Horizontal methods are better equipped to cope with the quadratic blowup in the number of frequent 2-itemsets since one can use array based counting

to get their frequency. On the other hand vertical methods spend much time in performing intersections on long item tidsets or bit-vectors. GenMax gets around this problem by using the horizontal format for computing frequent 2-itemsets (denoted  $F_2$ ), but it still has to spend time performing  $O(|F_2|)$  pairwise tidset intersections.

Mafia on the other hand performs  $O(|F_1|^2)$  intersections, where  $F_1$  is the set of frequent items. The overhead cost is enough to render Mafia noncompetitive on Type III data. On T10 Mafia can be 20 or more times slower than MaxMiner. GenMax exhibits relatively good performance, and it is about 10 times better than Mafia and 2 to 3 times worse than MaxMiner. On T40, the gap between GenMax/Mafia and MaxMiner is smaller since there are longer maximal patterns. MaxMiner is 2 times better than GenMax and 5 times better than Mafia. Since the **MFI** cardinality is not too large MafiaPP has almost the time as Mafia for high supports. Once again MafiaPP could not be run for lower support values. It is clear that, in general, post-pruning is not a good idea; the overhead is too much to cope with.

#### **Type IV Dataset: Mushroom**

Mushroom exhibits a very unique **MFI** distribution. Plotting **MFI** cardinality by length, we observe in Figure 14 that the number of maximal patterns remains small until length 19. Then there is a sudden explosion of maximal patterns at length 20, followed by another sharp drop at length 21. The vast majority of maximal itemsets are of length 20. The average transaction length for mushroom is 23 (see Table 10), thus a maximal pattern spans almost a full transaction. The total **MFI** cardinality is about 1000 times smaller than all frequent itemsets.

On Type IV data, Mafia performs the best. MafiaPP and MaxMiner are comparable at lower supports. This data is the worst for GenMax, which is 2 times slower than MaxMiner and 4 times slower than Mafia. In Type IV data, a smaller itemset is part of many maximal itemsets (of length 20 in case of mushroom); this renders our progressive focusing technique less effective. To perform maximality checking one has to test against a large set of maximal itemsets; we found that GenMax spends half its time in maximality checking. Recognizing this helped us improve the progressive focusing using an optimized intersectionbased method (as opposed to the original list based approach). This variant, labeled GenMax', was able to cut down the execution time by half. GenMax' runs in the same time as MaxMiner and MafiaPP.

#### 5 Conclusions

This is one of the first papers to comprehensively compare recent maximal pattern mining algorithms under realistic assumptions. Our timings are based on wall-clock time, we included all pre-processing costs, and also cost of outputting all the maximal itemsets (written to a file). We were able to distinguish four different types of **MFI** distributions in our benchmark testbed. We believe these distributions to be fairly representative of what one might see in practice, since they span both real and synthetic datasets. Type I is a normal **MFI** distribution with not too long maximal patterns, Type II is a left-skewed distributions, with longer maximal patterns, Type III is an exponential decay distribution, with extremely short maximal patterns, and finally Type IV is an extreme left-skewed distribution, with very large average maximal pattern length.

We noted that different algorithms perform well under different distributions. We conclude that among the current methods, MaxMiner is the best for mining Type III distributions. On the remaining types, Mafia is the best method if one is satisfied with a superset of the **MFI**. For very low supports on Type II data, Mafia loses its edge. Post-pruning non-maximal patterns typically has high overhead. It works only for high support values, and MafiaPP cannot be run beyond a certain minimum support value. GenMax integrates pruning of non-maximal itemsets in the process of mining using the novel progressive focusing technique, along with other optimizations for superset checking; GenMax is the best method for mining the exact **MFI**.

Our work opens up some important avenues of future work. The IBM synthetic dataset generator appears to be too restrictive. It produces Type III MFI distributions. We plan to develop a new generator that the users can use to produce various kinds of **MFI** distributions. This will help provide a common testbed against which new algorithms can be benchmarked. Knowing the conditions under which a method works well or does not work well is an important step in developing new solutions. In contrast to previous studies we were able to isolate these conditions for the different algorithms. For example, we were able to improve the performance of GenMax' to match MaxMiner on mushroom dataset. Another obvious avenue of improving GenMax and Mafia is to efficiently handle Type III data. It seems possible to combine the strengths of the three methods into a single hybrid algorithm that uses the horizontal format when required and uses bit-vectors/diffsets or perhaps bit-vectors of diffsets in other cases or in combination. We plan to investigate this in the future.

Acknowledgments We would like to thank Roberto Bayardo for providing us the MaxMiner algorithm and Johannes Gehrke for the MAFIA algorithm.

# References

- R. Agrawal, C. Aggarwal, and V. Prasad. Depth First Generation of Long Patterns. In ACM SIGKDD Conf., Aug. 2000.
- [2] R. Agrawal, et al. Fast discovery of association rules. In Advances in Knowledge Discovery and Data Mining, AAAI Press, 1996.
- [3] R. J. Bayardo. Efficiently mining long patterns from databases. In *ACM SIGMOD Conf.*, June 1998.
- [4] D. Burdick, M. Calimlim, and J. Gehrke. MAFIA: a maximal frequent itemset algorithm for transactional databases. In Intl. Conf. on Data Engineering. Apr. 2001.
- Intl. Conf. on Data Engineering, Apr. 2001.
  [5] D. Gunopulos, H. Mannila, and S. Saluja. Discovering all the most specific sentences by randomized algorithms. In Intl. Conf. on Database Theory, Jan. 1997.
- [6] J. Han, J. Pei, and Y. Yin. Mining frequent patterns without candidate generation. In ACM SIGMOD Conf., May 2000.
- [7] D.-I. Lin and Z. M. Kedem. Pincer-search: A new algorithm for discovering the maximum frequent set. In *Intl. Conf. Extending Database Technology*, Mar. 1998.
- [8] D. Yellin. An algorithm for dynamic subset and intersection testing. *Theoretical Computer Science*, 129:397–406, 1994.
- [9] M. J. Zaki. Generating non-redundant association rules. In ACM SIGKDD Conf., Aug. 2000.
- [10] M. J. Zaki and K. Gouda. Fast vertical mining using Diffsets. TR 01-1, CS Dept., RPI, Mar. 2001.
  [11] M. J. Zaki and C.-J. Hsiao. CHARM: An efficient algorithm
- [11] M. J. Zaki and C.-J. Hsiao. CHARM: An efficient algorithm for closed association rule mining. TR 99-10, CS Dept., RPI, Oct. 1999.